

# Vigilant Wine Wall Installation Instructions



Vigilant Wine Walls

### **Thank You for Your Vigilant Purchase**

Congratulations on your new Wine Wall! Vigilant has created this step-by-step manual to help guide you through the installation. If you or your installer have any questions about the process please feel free to reach out to our customer service professionals at (888) 812-4427.

When your wine cellar arrives, it is important to inspect the shipment for any visible damage. We take great pride when packaging our products, however, shipping damage that's out of our control can happen.



ANY ITEMS THAT APPEAR DAMAGED SHOULD BE REPORTED TO VIGILANT WITHIN 7 DAYS OF DELIVERY OR THE DAMAGE CLAIM CANNOT BE HONORED To report any damage, please contact us at (888) 812-4427



## **Vigilant's Limited Lifetime Warranty**

Vigilant will not be held responsible for damage incurred during a product's return as a result of improper packaging. It is strongly suggested that all original packaging material from Vigilant be retained for returns. Vigilant will not be held responsible for any damage to property that results from the failure of a Vigilant product or product component if not packaged and returned properly.

Vigilant's warranty does not pertain to any customer-applied finishes, or any damage caused by neglect, abuse, misuse, improper operation, or acts of God.

Vigilant's warranty is considered null and void if submittal of your warranty registration online is not completed within 60 days from receipt of your product. Register at https://vigilantinc.com/support/warranties.php

Vigilant's warranty is non-transferable, and is valid for the original owner only.

Please contact Vigilant at 888-812-4427 if you have any questions about your warranty.

Vigilant is a reseller for many fine products within the industry. Products that are resold by Vigilant carry the original manufacturer's warranty.

## **Vigilant's 30-Day Unconditional Product Guarantee**

Vigilant's philosophy has always been to manufacture the highest quality crafted products. We believe that our products achieve a level of satisfaction for our customers that no other product can. Of course we want you, our customer, to be the final judge of this. For your protection, we have a 100% unconditional guarantee on our standard products.\*

If for any reason you are not satisfied with your Vigilant purchase within the first 30 days of receiving it, return it to Vigilant in original condition and original packaging and be issued a full refund, less inbound and outbound freight. If you prefer, you may request a replacement product instead of a refund. We don't want you to have a Vigilant product that you are not proud to own.

#### Wine Wall Parts:

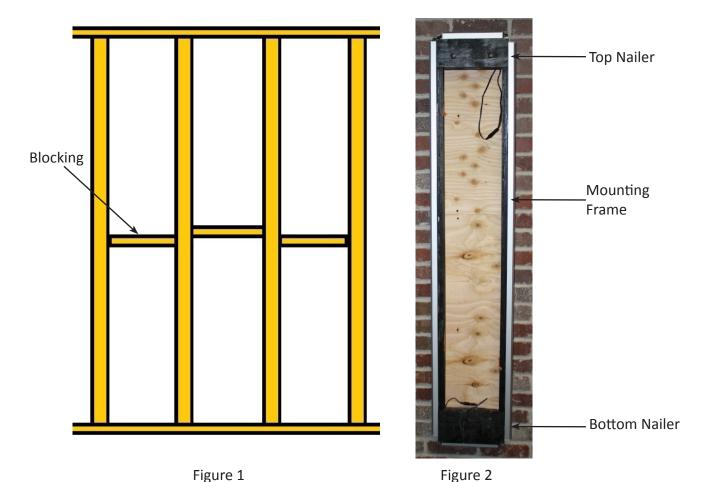
- Wine Wall panel (could be numerous panels depending on your order)
- Black mounting frame with French cleats
- 3" screws
- Bottle storage racking and pegs
- Lighting (dependent on your order)

#### **Tools Needed:**

- Stud finder
- Power drill
- 1/8" drill bit

#### Installation:

- 1. Using your stud finder locate the studs on the desired wall where you want to hang your Wine Wall and mark accordingly. If there are no studs then horizontal blocking is required for mounting. Horizontal blocking or noggins refers to the piece of wood that run between wall studs to give extra support. [See Figure 1]
- 2. Attach mounting frame to the studs/blocking using two 3" screws at the top and the bottom nailer. [See Figure 2]



3. Attach all the wine racking/pegs to the Wine Wall panel at each of the designated predrilled holes. There should be enough pegs and screws for every hole. Use a phillips head screw driver to tighten from the back onto the Wine Wall. [See Figures 3 & 4]





Front of Wine Wall Panel



Mounting Peg

Figure 3

Figure 4

4. We recommend using a partner to carefully lift the panel and secure onto the mount using the French cleats. [See Figures 5 & 6]

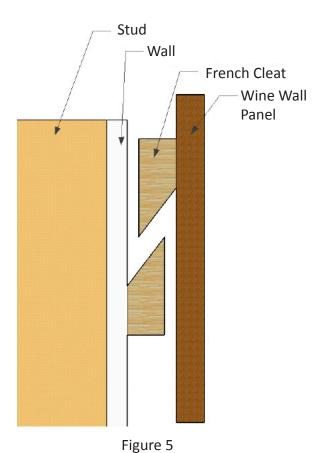



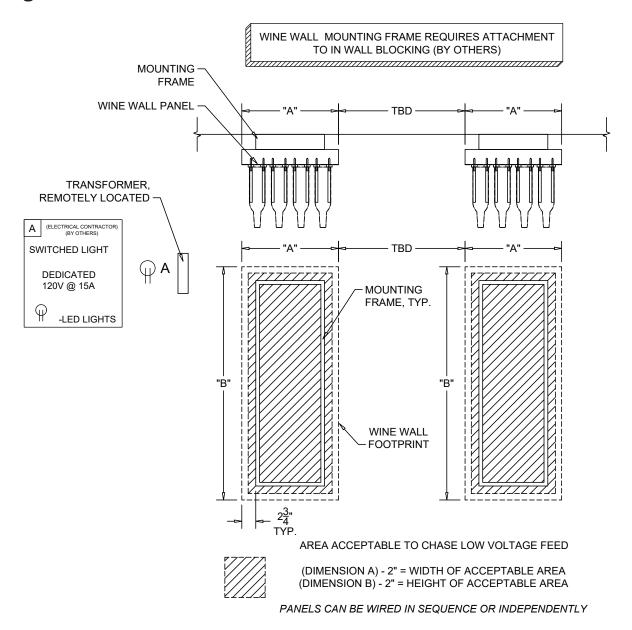


Figure 6

5. If you have ordered multiple panels repeat steps 1-4. Congratulations your installation is now complete. Add your wine bottles by displaying them cork forward and enjoy your handcrafted Vigilant Wine Wall.



## **Lighting Guide:**



## Vigilant Inc.

85 Industrial Park Drive Dover, NH 03820 Toll Free: 888-812-4427 Phone 603-285-0400 | Fax 603-285-0420 Vigilantinc.com

Copyright © 2018 by Vigilant Inc. All rights reserved.